

Southwestern Oklahoma State University SWOSU Digital Commons

Assessment Center Reports

Assessment Center Reports

2019

2019 Associate's Degree Exit Survey

Southwestern Oklahoma State University

Follow this and additional works at: https://dc.swosu.edu/assessmentall

Part of the Educational Assessment, Evaluation, and Research Commons, Educational Methods Commons, and the Higher Education Commons

Recommended Citation

Southwestern Oklahoma State University, "2019 Associate's Degree Exit Survey" (2019). *Assessment Center Reports*. 105.

https://dc.swosu.edu/assessmentall/105

This Exit Survey is brought to you for free and open access by the Assessment Center Reports at SWOSU Digital Commons. It has been accepted for inclusion in Assessment Center Reports by an authorized administrator of SWOSU Digital Commons. An ADA compliant document is available upon request. For more information, please contact phillip.fitzsimmons@swosu.edu.

Level: Southwestern Oklahoma State University

1 - A. Please tell us about yourself.1. What	is your u	ndergraduate	major?		
Response Option	Weight	Frequency	Percent	Percent Responses	Means
CATC General Studies	(1)	0	0.00%	I	
Computer Science	(2)	0	0.00%	1	
Criminal Justice	(3)	0	0.00%	1	
General Business	(4)	2	3.33%	I	
General Studies	(5)	5	8.33%		
Hospitality/Restaurant/Gaming Management	(6)	0	0.00%]	
Medical Lab Technician	(7)	0	0.00%]	
Occupational Therapy Assistant	(8)	10	16.67%		
Physical Therapist Assistant	(9)	19	31.67%		
Pre-Nursing	(10)	22	36.67%		
Radiologic Technologies	(11)	0	0.00%	1	
Tribal Administration	(12)	0	0.00%	1	
Wildland Firefighting	(13)	2	3.33%	I	
	•			0 25 50 100	
				onse Rate	
			60/1	19 (50.42%)	

Level: Southwestern Oklahoma State University

2 - 2. What is your minor (if applicable)?					
Response Option	Weight	Frequency	Percent	Percent Responses	Means

Level: Southwestern Oklahoma State University

Accounting	(1)	0	0.00%	
American Indian Studies	(2)	0	0.00%	٦
Art	(3)	0	0.00%	7
Art History	(4)	0	0.00%	٦
Athletic Coaching	(5)	0	0.00%	7
Biological Sciences	(6)	2	12.50%	7
Chemistry	(7)	1	6.25%	1
Child Development Psychology	(8)	0	0.00%	7
Communication Arts	(9)	0	0.00%	7
Computer Science	(10)	0	0.00%	7
Computer Technology	(11)	0	0.00%	7
Criminal Justice	(12)	0	0.00%	7
Economics	(13)	0	0.00%	-
Electronics	(14)	0	0.00%	7
Emergency Medical Services	(15)	1	6.25%	7
Engineering Technology	(16)	0	0.00%	7
English	(17)	0	0.00%	\dashv
Entrepreneurship	(17)	0	0.00%	4
Finance	(19)	0	0.00%	4
Forensics	(20)	0	0.00%	4
General Technology	(20)	0	0.00%	\dashv
	- ` ' 	0	0.00%	-
Graphic Design Health & Wellness	(22)	1		-
Health Care Administration	(23)		6.25%	-
	(24)	0	0.00%	-
Health Data Analytics	(25)	0	0.00%	-
Health Information Management	(26)	0	0.00%	_
Health Science	(27)	6	37.50%	_
Health Science for Sports Medicine	(28)	0	0.00%	4
History	(29)	0	0.00%	4
Industrial Technology	(30)	0	0.00%	
Information Systems	(31)	0	0.00%	4
International Studies	(32)	0	0.00%	_
Management	(33)	1	6.25%	4
Marketing	(34)	0	0.00%	_
Mathematics	(35)	0	0.00%	4
Multidisciplinary Studies	(36)	2	12.50%	_
Music	(37)	0	0.00%	_
Organizational Leadership	(38)	0	0.00%	_
Parks & Recreation Management	(39)	1	6.25%	_
Parks & Wildlife Law Enforcement	(40)	0	0.00%	_
Physical Science	(41)	0	0.00%	_
Physics	(42)	0	0.00%	_
Political Science	(43)	0	0.00%	
Pre-Law	(44)	0	0.00%	
Psychology	(45)	0	0.00%	
Public Relations	(46)	0	0.00%	
Social Work	(47)	0	0.00%	
Spanish	(48)	1	6.25%	
Sports Management	(49)	0	0.00%	
Sports Psychology	(50)	0	0.00%	7
Statistics	(51)	0	0.00%	٦

Level: Southwestern Oklahoma State University

Tactical Leadership	(52)	0	0.00%
Tribal Administration	(53)	0	0.00%
Wildland Fire Management	(54)	0	0.00%

Level: Southwestern Oklahoma State University

0	25	50	100								
Response Rate											
16/119 (13.	45%)										

Level: Southwestern Oklahoma State University

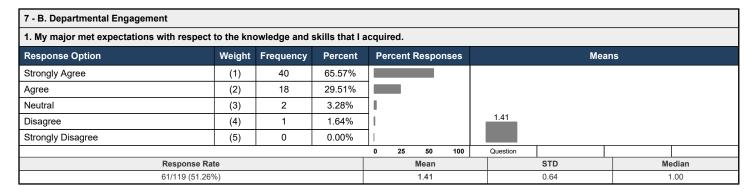
3 - 3. What is your gender?												
Response Option	Weight	Frequency	Percent	Percent Responses	Means							
Female	(1)	49	81.67%									
Male	(2)	11	18.33%									
Other	(3)	0	0.00%	1								
	·			0 25 50 100								
	Response Rate											
	60/119 (50.42%)											

4 - 4. What is your age?									
Response Option	Weight	Frequency	Percent	Percent	Respons	ses	Ме	ans	
18-25	(1)	50	78.13%						
26-30	(2)	5	7.81%						
31-35	(3)	3	4.69%						
36-40	(4)	2	3.13%	ı					
41 or older	(5)	4	6.25%						
				0 25	50	100			
			Res	oonse Rate					
			64/1	19 (53.78%)					

5 - 5. Are you a first-generation college student (parent(s) did not complete a bachelor's degree)?													
Response Option Weight Frequency Percent Percent Responses Means													
No	(1)	33	51.56%					1.48					
Yes	(2)	31	48.44%										
				0	25	50	100	Question					
Response Ra				Mean			STD	Me	edian				
64/119 (53.789	%)					1.48			0.50		1.00		

6 - 6. What is your race/ethnicity?										
Response Option	Weight	Frequency	Percent	Pe	rcent R	espons	ses	Me	eans	
Asian	(1)	2	3.23%	ı						
Black	(2)	1	1.61%	1						
Hawaiian/Pacific Islander	(3)	0	0.00%	1						
Hispanic	(4)	3	4.84%							
Native American	(5)	1	1.61%	1						
White	(6)	49	79.03%							
Two or more races	(7)	5	8.06%							
Other	(8)	1	1.61%	1						
				0	25	50	100			
			Res	onse	Rate					
		•	62/1	19 (52	.10%)					

Level: Southwestern Oklahoma State University

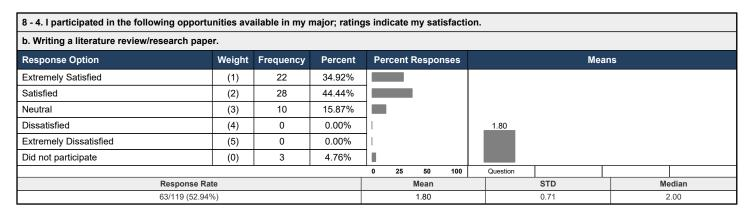


7 - B. Departmental Engagement													
2. My major has prepared me to apply classroom knowledge to real world situations.													
Response Option Weight Frequency Percent Percent Responses Means													
Strongly Agree	(1)	42	68.85%										
Agree	(2)	15	24.59%										
Neutral	(3)	3	4.92%										
Disagree	(4)	1	1.64%	ı			1.39						
Strongly Disagree	(5)	0	0.00%	1									
	•			0 25	50	100	Question						
Response R	ate				Mean			STD	Me	dian			
61/119 (51.26	6%)				1.39			0.67	1	.00			

7 - B. Departmental Engagement													
3. My major enhanced my understanding of diversity and multicultural issues in my field.													
Response Option Weight Frequency Percent Percent Responses Means													
Strongly Agree	(1)	40	67.80%										
Agree	(2)	14	23.73%										
Neutral	(3)	3	5.08%	1									
Disagree	(4)	1	1.69%	1	1.46								
Strongly Disagree	(5)	1	1.69%	1									
				0 25 50 100	Question								
Respon	se Rate			Mean		STD	Median						
59/119 (49.58%)			1.46		0.82	1.00						

8 - 4. I participated in the following	g opportunities ava	allable in my i	major; rating	is indicate my satisfact	ion.								
a. Outside field experience related to my major.													
Response Option Weight Frequency Percent Percent Responses Means													
Extremely Satisfied	(1)	34	53.97%										
Satisfied	(2)	18	28.57%										
Neutral	(3)	8	12.70%										
Dissatisfied	(4)	0	0.00%		1.57								
Extremely Dissatisfied	(5)	0	0.00%										
Did not participate	(0)	3	4.76%	I									
				0 25 50 100	Question								
Re	esponse Rate			Mean		STD	Median						
63	/119 (52.94%)			1.57		0.72	1.00						

Level: Southwestern Oklahoma State University

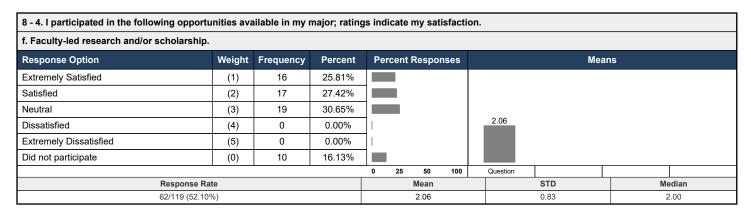


8 - 4. I participated in the following o	oportunities ava	ailable in my ı	major; rating	gs indicate my satisfactio	n.		
c. Community service or service lear	ning.						
Response Option	Weight	Frequency	Percent	Percent Responses		Mea	ns
Extremely Satisfied	(1)	30	47.62%				
Satisfied	(2)	23	36.51%				
Neutral	(3)	5	7.94%				
Dissatisfied	(4)	0	0.00%	1	1.57		
Extremely Dissatisfied	(5)	0	0.00%	1			
Did not participate	(0)	5	7.94%				
	•			0 25 50 100	Question		
Respo	nse Rate			Mean		STD	Median
63/119	(52.94%)			1.57		0.65	1.00

8 - 4. I participated in the following opport	8 - 4. I participated in the following opportunities available in my major; ratings indicate my satisfaction.														
d. Major or university- sponsored and/or	Major or university- sponsored and/or offered tutoring or study group														
Response Option Weight Frequency Percent Percent Responses Means															
Extremely Satisfied	(1)	20	32.26%												
Satisfied	(2)	19	30.65%												
Neutral	(3)	15	24.19%												
Dissatisfied	(4)	0	0.00%		1.91										
Extremely Dissatisfied	(5)	0	0.00%												
Did not participate	(0)	8	12.90%												
	'			0 25 50 100	Question										
Response R	ate			Mean		STD	Median								
62/119 (52.1	0%)			1.91		0.81	2.00								

8 - 4. I participated in the following opp	ortunities ava	ailable in my ı	major; rating	gs ind	icate	my satis	faction	1.			
e. Major or university sponsored club/o	rganization.										
Response Option	Weight	Frequency	rcent	Respons	ses		Mea	ns			
Extremely Satisfied	(1)	24	38.10%								
Satisfied	(2)	23	36.51%								
Neutral	(3)	8	12.70%								
Dissatisfied	(4)	0	0.00%	1				1.71			
Extremely Dissatisfied	(5)	0	0.00%	1							
Did not participate	(0)	8	12.70%								
	•			0	25	50	100	Question			
Respons	e Rate					Mean			STD	Me	edian
63/119 (5	2.94%)					1.71			0.71	2	2.00

Level: Southwestern Oklahoma State University

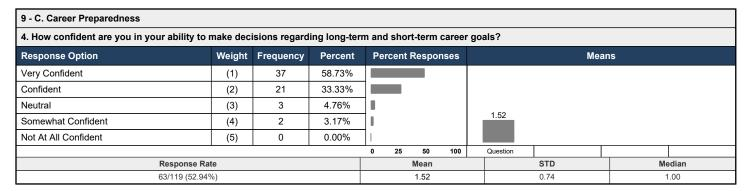


9 - C. Career Preparedness	9 - C. Career Preparedness														
1. Thinking of your future employment, ho	. Thinking of your future employment, how confident are you in your ability to identify the appropriate procedure or techniques to solve a practical problem?														
Response Option Weight Frequency Percent Percent Responses Means															
Very Confident	(1)	32	50.79%												
Confident	(2)	26	41.27%												
Neutral	(3)	3	4.76%												
Somewhat Confident	(4)	2	3.17%					1.60							
Not At All Confident	(5)	0	0.00%	1											
	•			0	25	50	100	Question							
Response Ra	ite					Mean			STD	Me	edian				
63/119 (52.94				1.60			0.73		1.00						

9 - C. Career Preparedness	9 - C. Career Preparedness												
How confident are you in your ability to manage multiple tasks or responsibilities, prioritize work activities and schedule work accordingly?													
Response Option Weight Frequency Percent Percent Responses Means													
Very Confident	(1)	39	61.90%										
Confident	(2)	20	31.75%										
Neutral	(3)	3	4.76%										
Somewhat Confident	(4)	1	1.59%	1		1.46							
Not At All Confident	(5)	0	0.00%	1									
	•			0 25 50	100	Question							
Response Ra	ite			Mean			STD	Me	edian				
63/119 (52.94	%)			1.46			0.67	1	.00				

9 - C. Career Preparedness														
How confident are you in your ability to resolve conflicts with colleagues, working-group team members, and leadership in an effective manner?														
Response Option Weight Frequency Percent Percent Responses Means														
Very Confident	(1)	41	65.08%											
Confident	(2)	17	26.98%											
Neutral	(3)	3	4.76%											
Somewhat Confident	(4)	2	3.17%	ı				1.46						
Not At All Confident	(5)	0	0.00%	1										
				0	25	50	100	Question						
Response Ra	ite	·				Mean			STD	Me	edian			
63/119 (52.94				1.46			0.74	•	1.00					

Level: Southwestern Oklahoma State University

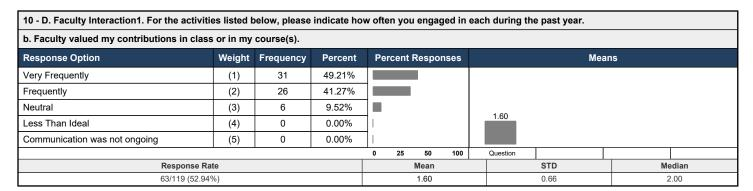


9 - C. Career Preparedness	- C. Career Preparedness														
5. How confident are you to explain	. How confident are you to explain to a group your interpretation of an applied procedure?														
Response Option Weight Frequency Percent Percent Responses Means															
Very Confident	(1)	31	49.21%												
Confident	(2)	24	38.10%												
Neutral	(3)	7	11.11%			4.05									
Somewhat Confident	(4)	1	1.59%	ı		1.65									
Not At All Confident	(5)	0	0.00%	1											
	'			0 25 50 1	00	Question									
Re	sponse Rate			Mean			STD	Median							
63/	119 (52.94%)			1.65			0.74	2.00							

9 - C. Career Preparedness															
6. How confident are you to explain your id	How confident are you to explain your ideas in writing?														
Response Option	Weight	Frequency	Percent	Pe	rcent	Respo	nses			Mea	ans				
Very Confident	(1)	32	50.79%												
Confident	(2)	25	39.68%												
Neutral	(3)	3	4.76%						00						
Somewhat Confident	(4)	3	4.76%					1.6	63						
Not At All Confident	(5)	0	0.00%	1											
	•			0	25	50	100	Que	estion						
Response Ra	ite					Mean				STD	M	edian			
63/119 (52.94	%)					1.63				0.79		1.00			

10 - D. Faculty Interaction1. For the activ	10 - D. Faculty Interaction1. For the activities listed below, please indicate how often you engaged in each during the past year.														
a. Faculty provided me with feedback that	Faculty provided me with feedback that helped me assess my progress in-class.														
Response Option Weight Frequency Percent Percent Responses Means															
Very Frequently	(1)	31	49.21%												
Frequently	(2)	28	44.44%												
Neutral	(3)	4	6.35%												
Less Than Ideal	(4)	0	0.00%	1			1.57								
Communication was not ongoing	(5)	0	0.00%	1											
				0 25	50	100	Question								
Response	Rate				Mean			STD	Me	edian					
63/119 (52.	94%)				1.57			0.61	2	2.00					

Level: Southwestern Oklahoma State University

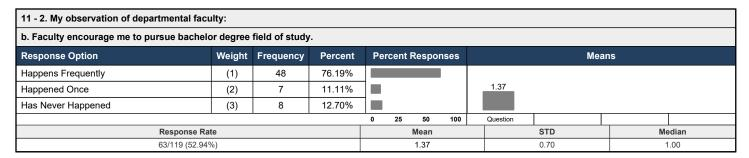


10 - D. Faculty Interaction1. For the ac	tivities listed b	pelow, please	indicate ho	w ofte	en you	ı enga	ged i	in ea	ch during th	e past year.					
c. Regularly met or communicated with	Regularly met or communicated with faculty outside of class.														
Response Option Weight Frequency Percent Percent Responses Means															
Very Frequently	(1)	18	28.57%												
Frequently	(2)	25	39.68%												
Neutral	(3)	15	23.81%						2.16						
Less Than Ideal	(4)	2	3.17%	ı											
Communication was not ongoing	(5)	3	4.76%												
0 25 50 100 Question															
Respons	e Rate					Mean				STD	Me	edian			
63/119 (5				2.16				1.03	2	2.00					

10 - D. Faculty Interaction1. For the activ	rities listed l	pelow, please	indicate ho	w often you	ı engag	ed in ea	ach during th	e past year.							
d. Sought out career advice from depart	Sought out career advice from department faculty.														
Response Option	Weight	Frequency	Percent	Percent	Respon	ises		Mea	ns						
Very Frequently	(1)	17	28.33%												
Frequently	(2)	27	45.00%		ı										
Neutral	(3)	9	15.00%				2.17								
Less Than Ideal	(4)	3	5.00%												
Communication was not ongoing	(5)	4	6.67%												
				0 25	50	100	Question								
Response	Rate				Mean			STD	Me	edian					
60/119 (50.	42%)				2.17			1.11	2	2.00					

11 - 2. My observation of departmental fact	11 - 2. My observation of departmental faculty:													
a. Faculty believe in my potential to succeed academically.														
Response Option	Weight	Frequency	Percent	Pei	rcent	Respo	nses		Me	ans				
Happens Frequently	(1)	58	92.06%											
Happened Once	(2)	5	7.94%					1.08						
Has Never Happened	(3)	0	0.00%	ı										
				0	25	50	100	Question						
Response Rate Mean STD Median														
63/119 (52.94)	%)					1.08			0.27		1.00			

Level: Southwestern Oklahoma State University



11 - 2. My observation of departmental faculty:												
c. Faculty encourage me to work with them on major or university related projects.												
Response Option Weight Frequency Percent Percent Responses Means												
Happens Frequently	(1)	36	57.14%						4.00			
Happened Once	(2)	11	17.46%						1.68			
Has Never Happened	(3)	16	25.40%									
				0	25	50	100	Qı	uestion			
Response Rate						Mean				STD	M	edian
63/119 (52.94%)						1.68				0.86		1.00

11 - 2. My observation of departmental faculty:												
d. Faculty provided me a letter of reference.												
Response Option Weight Frequency Percent Percent Responses Means												
Happens Frequently	(1)	36	57.14%									
Happened Once	(2)	10	15.87%				1.70					
Has Never Happened	(3)	17	26.98%									
	•			0 25	50	100	Question					
Response Rate					Mean		STD		Me	edian		
63/119 (52.94%)					1.70			0.87		1.00		

11 - 2. My observation of departmental faculty:													
e. Faculty encouraged me to work with them on their research and/or scholarship.													
Response Option Weight Frequency Percent Percent Responses Means													
Happens Frequently	(1)	27	42.86%					2.05					
Happened Once	(2)	6	9.52%										
Has Never Happened	(3)	30	47.62%			1							
				0	25	50	100	Question					
Response Rate						Mean			STD		edian		
63/119 (52.94%)						2.05			0.96	:	2.00		

Level: Southwestern Oklahoma State University

12 - F. Future Plans1. What are your post-graduation plans? (Please select one answer)												
Response Option	Weight	Frequency	Percent	Percent	Respons	es	Me	ans				
full-time employment in my field	(1)	39	61.90%									
full-time employment in a related field	(2)	4	6.35%									
full-time employment outside of my field	(3)	1	1.59%	1								
part-time employment while I search for full-time employment	(4)	1	1.59%	I								
part-time employment while I attend college to complete a bachelor's degree	(5)	6	9.52%									
full-time attendance in college to complete a bachelor's degree	(6)	12	19.05%									
full-time participation in the military	(7)	0	0.00%]								
part-time participation in the military	(8)	0	0.00%	1								
full-time participation in the Peace Corp, Americorps, fellowship, internship, or another service-related experience	(9)	0	0.00%	1								
unemployment due to personal or family responsibilities	(10)	0	0.00%	1								
I have no current plans.	(11)	0	0.00%	1								
				0 25	50	100						
	Response Rate 63/119 (52.94%)											
			63/1	19 (52.94%)								

13 - 2. If you intend to work, what is your anticipated salary?												
Response Option	Weight	Frequency	Percent	Percent Responses	Means							
up to \$30,000	(1)	3	5.36%	I								
between \$30,000 and \$50,000	(2)	22	39.29%									
between \$50,000 and \$80,000	(3)	29	51.79%									
more than \$80,000	(4)	2	3.57%	ı								
	•			0 25 50 100								
	Response Rate											
56/119 (47.06%)												

14 - 3. If you received full-time employment before graduating, what is your anticipated salary?												
Response Option	Weight	Frequency	Percent	Percent Responses Means								
up to \$30,000	(1)	15	31.91%									
between \$30,000 and \$50,000	(2)	22	46.81%									
between \$50,000 and \$80,000	(3)	9	19.15%									
more than \$80,000	(4)	1	2.13%	I								
				0 25 50 100								
Response Rate												
47/119 (39.50%)												

15 - 4. If you decide to attend college for a bachelor's degree, is your intended program in:												
Response Option Weight Frequency Percent Percent Responses Means												
the same field as your associate's degree.	(1)	33	55.93%									
a related field.	(2)	22	37.29%									
an unrelated field from your associate's degree.	(3)	4	6.78%									
				0 25 50 100								
Response Rate												
59/119 (49.58%)												

Level: Southwestern Oklahoma State University

16 - 5a. Do you have student loans?											
Response Option	Weight	Frequency	Percent	Per	rcent F	Respoi	nses	Means			
No	(1)	33	53.23%								
Yes	(2)	29	46.77%								
				0	25	50	100				
Response Rate											
62/119 (52.10%)											

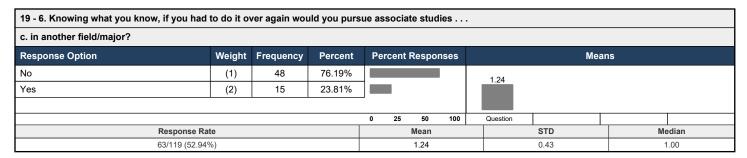
17 - 5b. What is your student loan outstanding balance?												
Response Option	Weight	Frequency	Percent	Percent Responses	Means							
under \$10,000	(1)	12	29.27%									
between \$10,000 and \$20,000	(2)	15	36.59%									
between \$20,000 and \$30,000	(3)	7	17.07%									
more than \$30,000	(4)	4	9.76%									
not sure	(5)	3	7.32%									
				0 25 50 100								
			Res	oonse Rate								
41/119 (34.45%)												

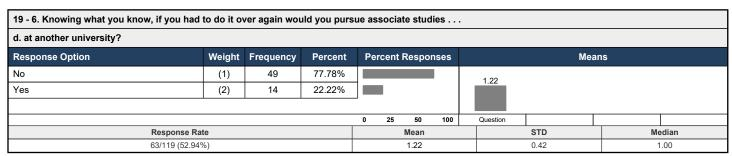
18 - 5c. If you have a student loan, will you be able to pay off the loan												
Response Option	Weight	Frequency	Percent	Percent Responses	s Means							
Within 5 years	(1)	17	44.74%									
5-10 years	(2)	11	28.95%									
10-15 years	(3)	6	15.79%									
I expect the loan repayment to take over 15 years.	(4)	4	10.53%									
	•			0 25 50 100	00							
Response Rate												
38/119 (31.93%)												

19 - 6. Knowing what you know, if you had to do it over again would you pursue associate studies													
a. at this university?													
Response Option Weight Frequency Percent Percent Responses Means													
No	(1)	6	9.68%					1.90					
Yes	(2)	56	90.32%										
	·			_					l				
				0	25	50	100	Question	n				
Response Rate						Mean		STD			Median		
62/119 (52.10%)					1.90				0.30			2.00	

19 - 6. Knowing what you know, if you had to do it over again would you pursue associate studies													
b. in your field/major?													
Response Option Weight Frequency Percent Percent Responses Means													
No	(1)	6	9.52%					1.90					
Yes	(2)	57	90.48%										
				0	25	50	100	Question					
Response Rate						Mean		STD		Me	edian		
63/119 (52.94%)						1.90			0.30	2.00			

Level: Southwestern Oklahoma State University





20 - 7. Were you provided with a high quality education while at SWOSU?												
Response Option	Weight	Frequency	Percent	Percent Responses		Means						
No	(1)	2	3.28%	ı				1.97				
Yes	(2)	59	96.72%									
				0	25	50	100	Question				
Response Rate				Mean					STD		Median	
61/119 (51.26%)			1.97					0.18		2.00		

21 - 8. If you had to do it over again, would you attend SWOSU?											
Response Option	Weight	Frequency	Percent	Percent Responses		Means					
No	(1)	3	4.76%					1.95			
Yes	(2)	60	95.24%								
				0	25	50	100	Question	T T		I
Response Rate					Mean			STD		Median	
63/119 (52.94%)				1.95				0.21		2.00	

Mean of Means Calculations	Mean		
B. Departmental Engagement	1.65		
C. Career Preparedness	1.55		
D1. Faculty Interaction (5 response choices)	1.88		
D2. Faculty Interaction (3 response choices)	1.58		